

Summer UTSR Presentation

Andrea Bollinger

Siemens: Materials and Technology Department University of Florida, Graduated 05/07/2014 Currently Attending Colorado School of Mines

Thermal Barrier Coating Trials



Thermal Barrier Coating (TBC):

 Used to protect metal of blades from high temperatures

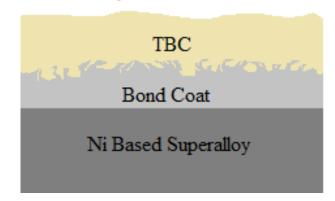
Bond Coat:

 Used to adhere the TBC to the blade's metal surface

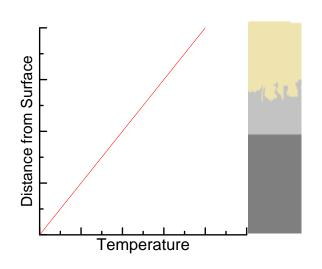
Possible Advancements:

- Higher temperature stability
- Simplifies production
- Longer lifespan

Hot Engine Environment



Internally Circulating Cooling Air



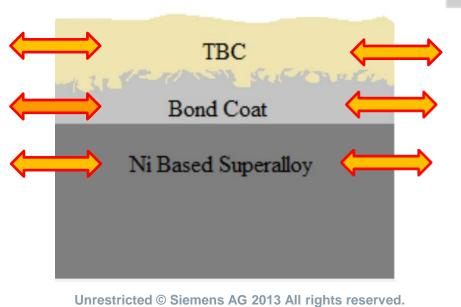




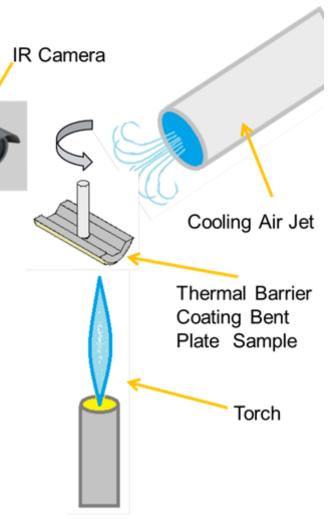
Thermal Barrier Coating Trials

Project:

- Testing new Bond Coat and Thermal Barrier Coating combinations
- Focus on adhesion and expansion characteristic



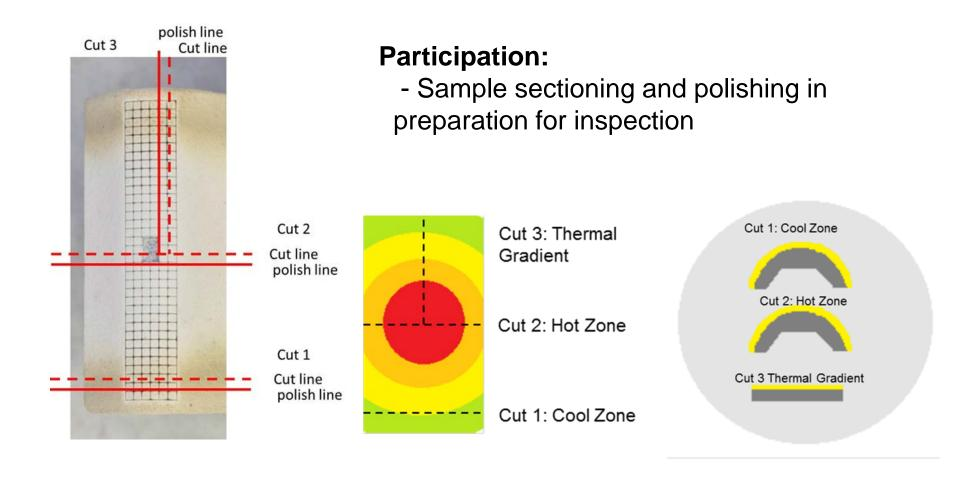
Testing Rig







Thermal Barrier Coating Trials





Aged Material Evaluation

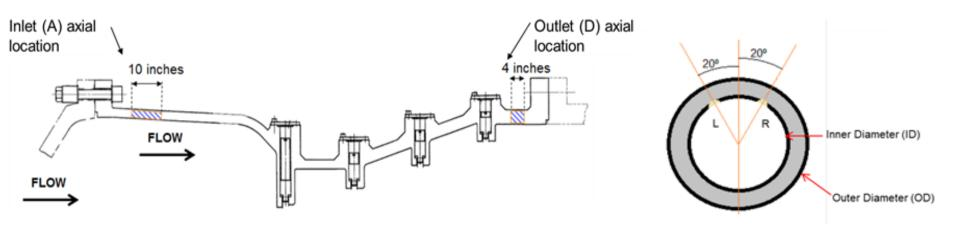
Project:

Evaluate hazards of continued
 operation for a turbine casing with
 ~100,000 equivalent baseload hours

Hazards:

- -Graphitization / Spheroidization
- Loss of strength









Aged Material Evaluation

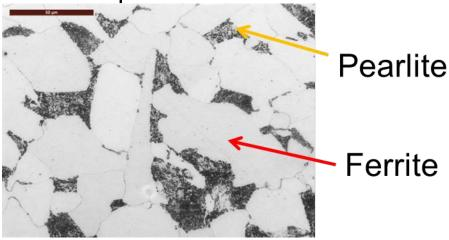
Participation:

- Sectioning and polishing
- Hardness testing and tensile strength estimations
- Etching, Metallography and analysis of microstructure
- Analysis of size and distribution of Graphite nodules


Determination:

- No immediate danger in continued operation
- Indication of development of a possible hazard, yearly reevaluation advised

Low Temperature Inlet Section



High temperature Outlet Section








Blade Fracture Analysis

Project:

 Analyze and discover cause of cracking in two Row 2 blades

Participation:

- Sectioning and polishing
- Optical Microscopy









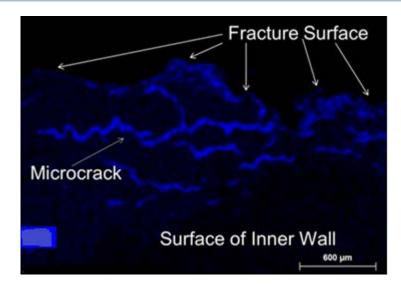
Unrestricted © Siemens AG 2013 All rights reserved.

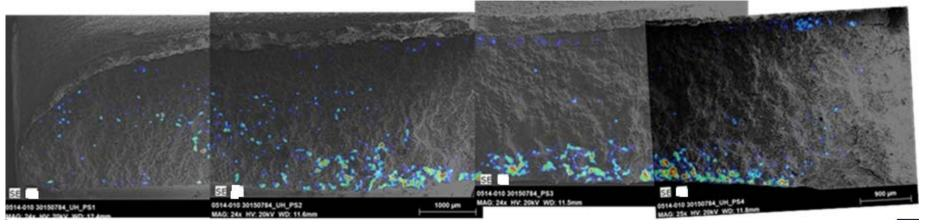


Blade Fracture Analysis

Participation:

- Scanning Electron Microscope (SEM)
 Imaging
- Energy-dispersive X-ray Spectroscopy (EDS) elemental mapping.










Blade Fracture Analysis


Participation:


- Optical Microscopy and SEM Imaging
- Grain Size Analysis
- γ' Size analysis

Determination:

- No materials flaw detected
- Failure due to overstress in the design







Unrestricted © Siemens AG 2013 All rights reserved.



Thank You

TBC Advisors

Dr. Cora Schillig

Neil Hitchman

Fracture Analysis Advisors

Dr. Keneth Star

Dr. Zafir Abdo

Lab Operations Management

Vinay Jonnaladda

Joshua Rolland